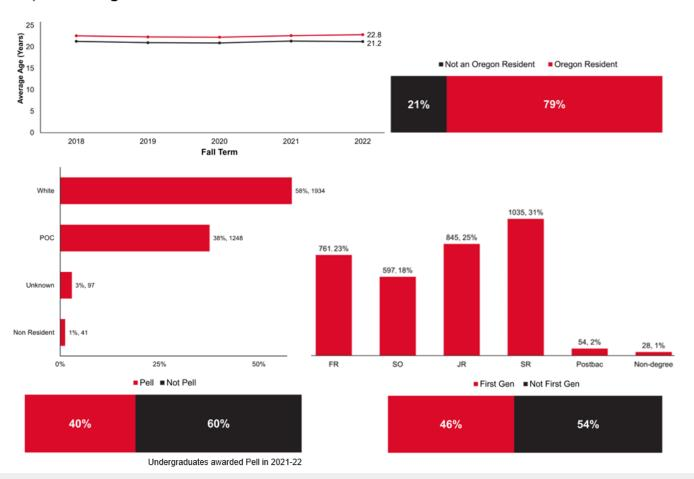


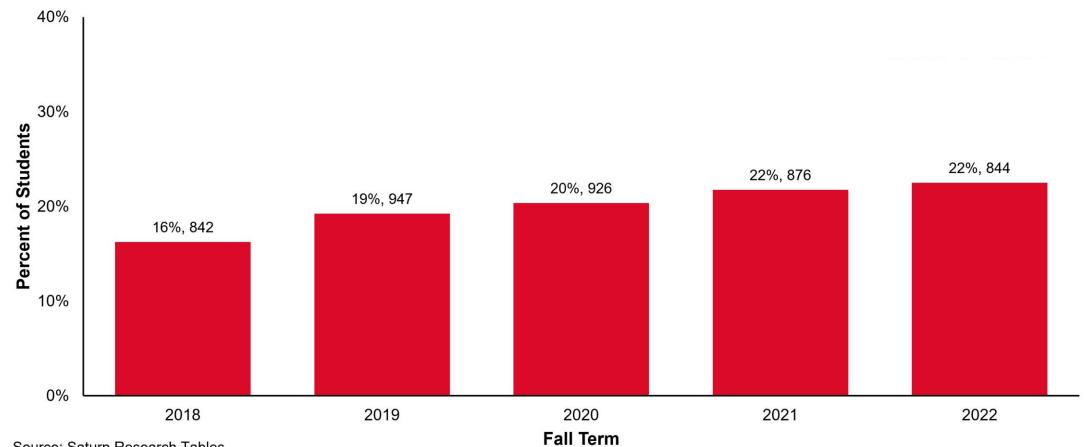
# Western Oregon UNIVERSITY

Fall 2022, 4<sup>th</sup> Week Student Profile 3,320 Undergraduates



Sources: IPEDS, Saturn Research Tables, IPEDS Data provided by WOU Institutional Research

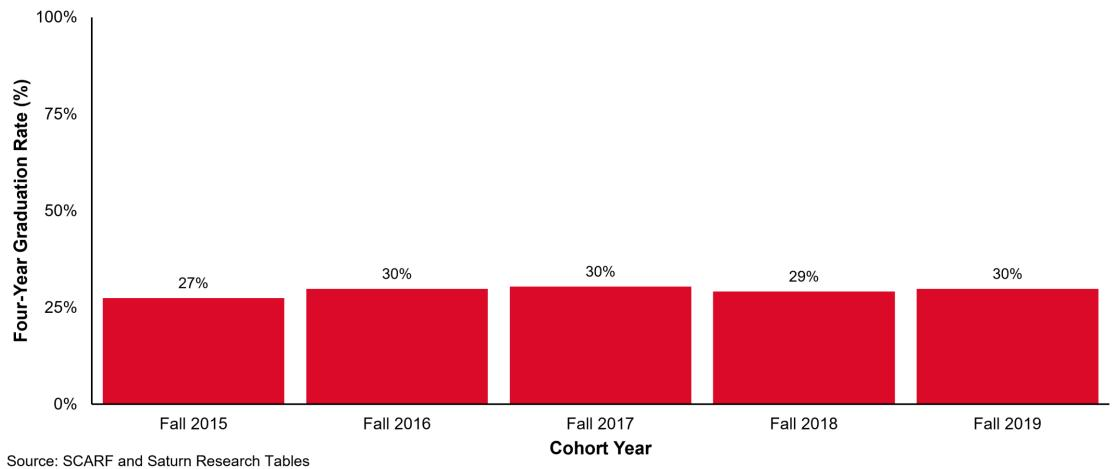
#### Latiné Students (%)



Source: Saturn Research Tables
Data provided by WOU Institutional Research



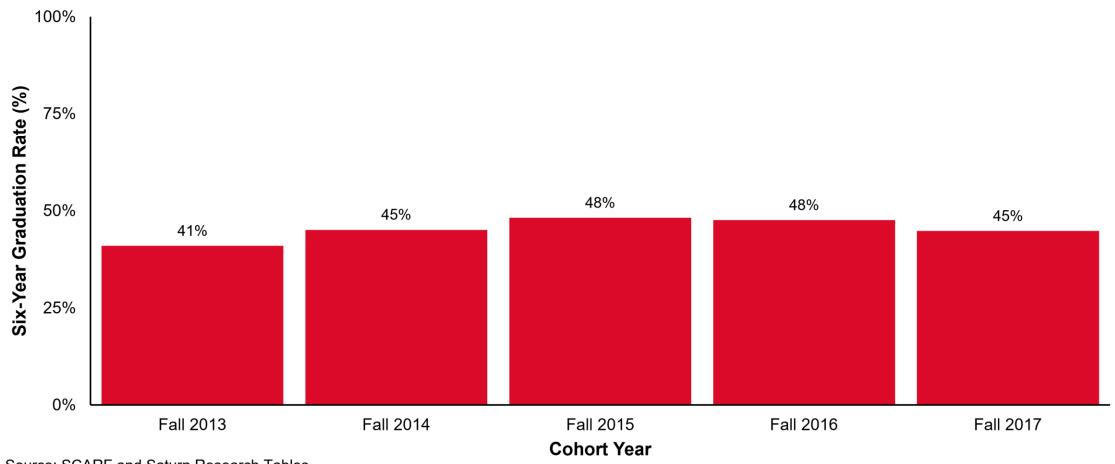
#### **Four-Year Graduation Rates**



Data provided by WOU Institutional Research



#### **Six-Year Graduation Rates**



Source: SCARF and Saturn Research Tables Data provided by WOU Institutional Research

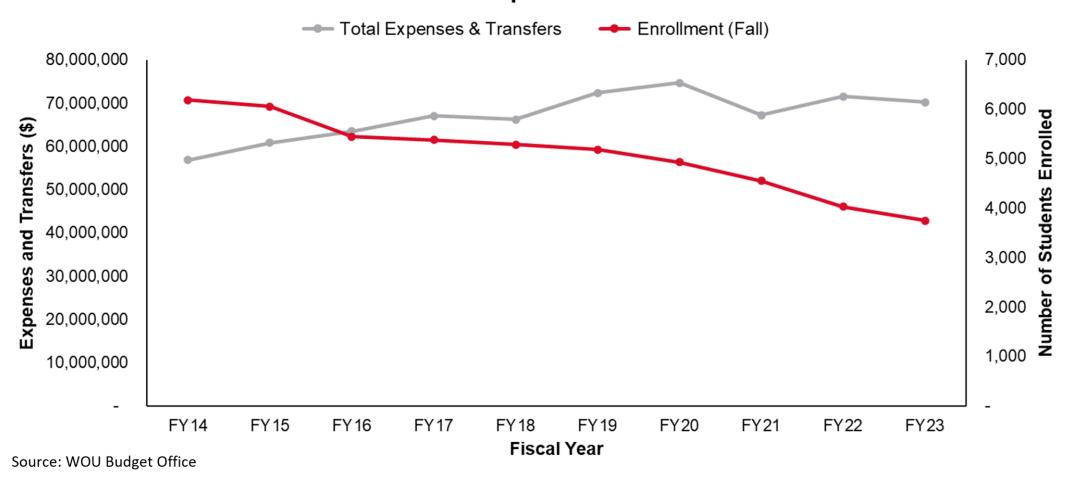


## Undergraduates by Class Standing Fall 2022, 4th Week



Source: Saturn Research Tables
Data provided by WOU Institutional Research

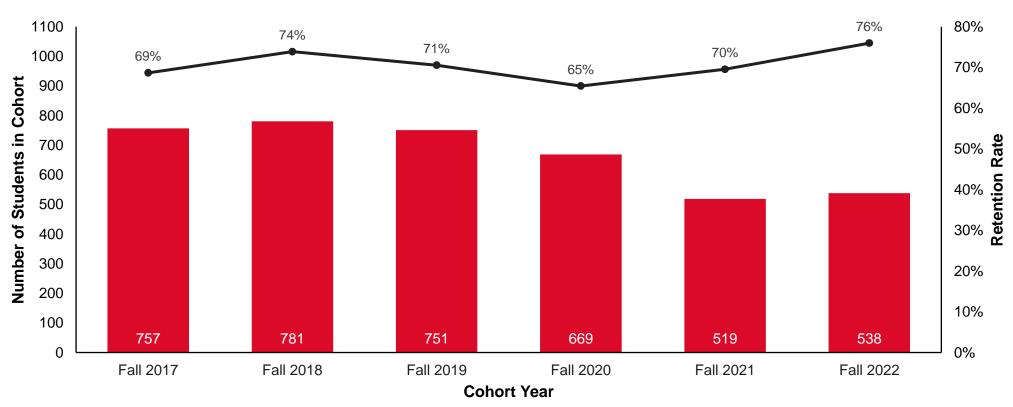
#### **Enrollment vs Expenses and Transfers**





#### **WOU Retention Rates**

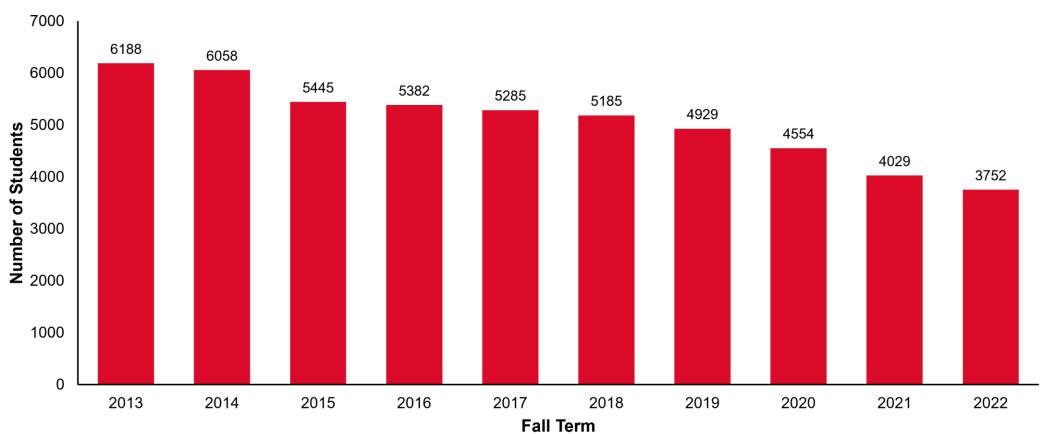
**—**Cohort **—**Retention



Data provided by WOU Institutional Research



#### **Enrollment - All Students**



Source: Saturn Research Tables
Data provided by WOU Institutional Research



### Race and Ethnicity – Undergrads Fall 2022

-		
American Indian/Alaskan Native	1%	31
Asian	3%	89
Black/African American	3%	91
Hispanic	24%	789
Non-Resident	1%	41
Pacific Islander	1%	48
Two or More Races	6%	200
Unknown/Did Not Respond	3%	97
White	58%	1934

#### **Goals for 2023-24**

- Finalize a new strategic plan
- Continue review and revision of policies
- Implement restructure strategies to improve efficiencies in Academic Affairs
- Engage external constituents more often
- Strengthen our media footprint and admission outreach
- Improve systems of student support and engagement
- Implement recommendations from the equity assessment
- Improve our internal systems so we work more effectively
- Build on the strong community and energy at Western



Make a Change.

Make a Difference.

Make it WOU.

Where YOU Belong

