





What is a Hispanic Serving Institution(HSI)?

 Defined in federal legislation as accredited, degree-granting public or private nonprofit institutions of higher education with 25% or more total undergraduate Hispanic full-time equivalent (FTE) student enrollment.

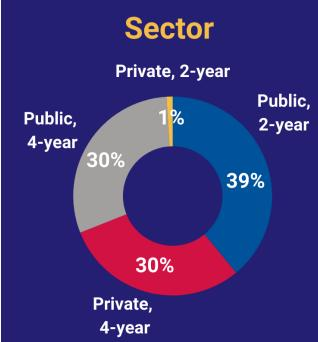


Hispanic-Serving Institutions (HSIs) 2022-2023: Fast Facts

600 HSIs

30

states & locations




20%

of institutions are HSIs



63%

of all Latino students attend an HSI





Source: Excelencia in Education. (2024). Hispanic-Serving Institutions (HSIs) Infographic: 2022-23. Washington, D.C.: Excelencia in Education.



HSI numbers over the years

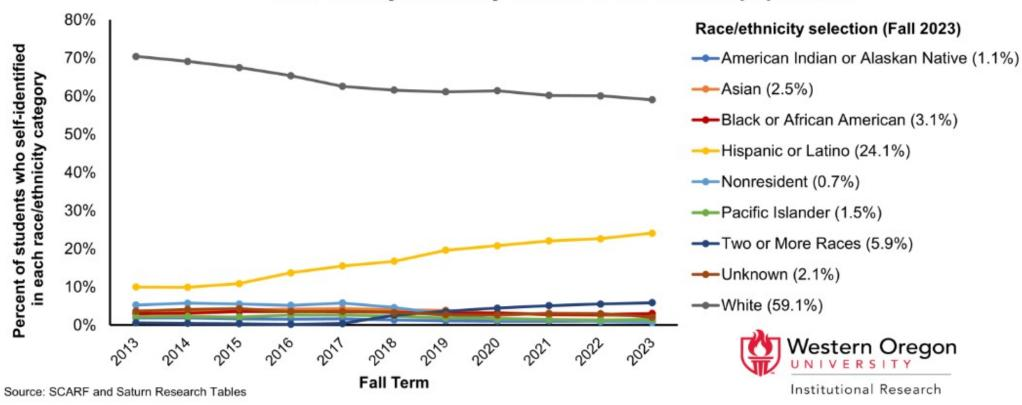
Undergraduate Full Time Equivalent (FTE) students



Source: WOU Institutional Research, 2024



How racially/ethnically diverse is our student population?





WOU Ranks for Hispanic Undergraduate FTE Enrollment in Oregon

#1 of 5

4-year Public Universities % of FTE

#2 of 23

All EHSI in Oregon % of FTE

#4 of 23

Total Count of FTE

Source: Excelencia in Education. (2024). Emerging Hispanic Serving Institutions

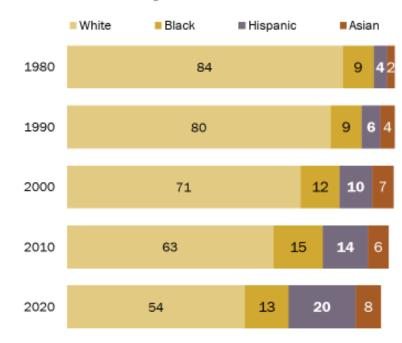
(eHSIs): 2022-23





Hispanics in Higher Education

 Make up one-in-five students enrolled at postsecondary institutions % of enrolled students at U.S. higher education institutions who are ...



Source: National Center for Education Statistics, U.S. Department of Education

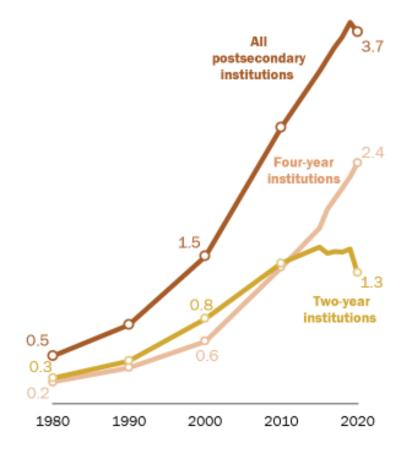




- Hispanic enrollment at colleges and universities in the U.S. has more than doubled in the last two decades
- 287% increase in enrollment from 2000-2020 compared to 50% National Average

Source: National Center for Education Statistics, U.S. Department of Education









- 63.6 Million Hispanics in the U.S. in 2022
- 26% population growth between 2010 and 2022 (2nd fastest behind Asian American 34%)
 - 8% Nation's Growth Rate during that same time period
- 19% of U.S. Population
- Account for 50% of all Population Growth in U.S. from 2010 2020

Source: Pew Research Center 2022

